

Product Description

Pioneering GTPase and Oncogene Product Development since 2010

GRB7 MAB

产品名称: GRB7 小鼠单抗

货号: 26133

基因符号: GRB7

描述: GRB7 小鼠单抗

背景: Grb7 is an adaptor protein that interacts with epidermal growth factor receptor (EGFR) and ephrin receptors. It plays a role in the integrin signaling pathway and cell migration by binding with focal adhesion kinase (FAK). Grb7 gene is commonly co-amplified (present in excess copies) in breast cancers. Grb7 is over-expressed in testicular germ cell tumors, esophageal cancers, and gastric cancers. There are clues that it involved in cell migration and metastatic progression of human esophageal carcinomas.

免疫原: Purified GRB7 protein, human origin.

经过测试的应用: ELISA, WB, IHC

推荐稀释比:

ELISA: 1:1000-1:5000 WB: 1:100-1:1000 IHC: 1:50-1:200

Concentration: 0.5 mg/ml

种属反应性: Mouse

形式: Liquid

克隆性: Monoclonal

亚型: IgG

纯化: Purified from ascites

成分: PBS (without Mg²⁺ and Ca²⁺), pH 7.4, 150 mM NaCl, 50% glycerol

种属反应性: Recognizes GRB7 of vertebrates.

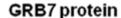
储存条件: Store at -20°C. Avoid repeated freezing and thawing

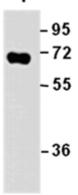


Product Description

Pioneering GTPase and Oncogene Product Development since 2010

蛋白质印迹:

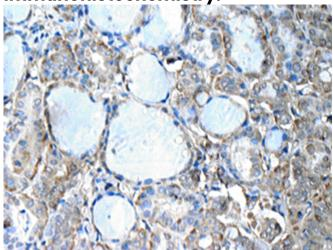




WB: Anti-GRB7 mAb

Western blot analysis of recombinant GRB7 protein. Purified His-tagged GRB7 protein was blotted with anti GRB7 小鼠单抗 (货号:26133).

Immunohistochemistry:



Immunohistochemical analysis of paraffin-embedded human breast cancer tissue with anti GRB7 monoclonal antibody (货号:26133). Tissue samples were fixed with formaldehyde and blocked with 1% serum for 15 min at 37 °C. Antigen retrieval was by heat mediation in citrate buffer (pH6). Samples were then incubated with primary antibody (1:50 dilution) overnight at 4°C. A HRP-conjugated Goat anti-mouse IgG (1:50 dilution) was used as secondary antibody.